

### Divider Screens Lookbook

WORKPLACE RE-ENTRY PROGRAM

#### welcome

This Lookbook was created with care to serve as an inspirational resource as you explore screens to divide personal space, open spaces, and reception areas to meet CDC guidelines.

We want to be your partner in helping you select, procure and deliver these solutions. Please reach out to us with any questions, and for pricing.

#### navigating the lookbook

In order to bring you the most value, we have included the following resources:

#### Linked Manufacturer Index

Our index is alphabetical by manufacturer. Steelcase partners are bolded, and colored icons indicate the lead time range for each vendor. Click on the manufacturer name to jump to that page in the Lookbook.



SAMPLE PAGE

- 1 Brand Website Links
  To provide easy access to
  each manufacturer, their logos
  are linked to their respective
  websites.
- 2 Steelcase Marketplace Links
  If you see a logo for Steelcase
  Marketplace, clicking the logo
  will take you to the brand page
  on that site.

#### index legend

**Bold** = Steelcase Partner

- Lead time 2-4 weeks
- Lead time 5-7 weeks
- Lead time 8+ weeks

- 3 Form
- <u>AIS</u>
- AMQ
- BRC Group
- <u>Buzzispace</u>
- ClaridgeClarus
- Coalesse
- Create by Red Thread
- Enwork
- Global
- Groupe Lacasse

- <u>Hightower</u>
- Loftwall
- Magnusen
- Mio
- National
- Nienkamper
- Obex
- OFS
- Peter Pepper
- Slyde Innovations
- Snowsound
- Special T

- Steelcase
- Studio B
- Studio Other
- Take Form
- <u>Tate</u>
- Trendway
- <u>Turnstone</u> ■ Uhuru
- Unika Vaev
- Versteel
- Watson

#### **Steelcase Partners**

Our direct relationship with Steelcase provides the highest quality products, integrated procurement and delivery systems, onsite service and the best warranty in the industry.

#### questions?

Email us here. We are happy to help!

#### How do you select the right kind of divider?

Start by asking yourself these questions for each category:

#### Personal



- Are you adding to / modifying existing furniture?
- Does the individual space division happen beside the user, in front of the user, or both?
- What width and height?
- What material? Acrylic, fabric, metal, specialty?
- Permanent installation or temporary attachment?

#### Space



- Are you looking for a free standing unit or fixed partitions?
- Are you looking for a solid divider or perforated?
- What material? Acrylic, fabric, wood, metal, whiteboard, specialty?
- Do you want the space division to be mobile?


#### Reception



- Do you want to provide division on top of a reception station or in front of?
- Should the installation be permanent or freestanding?
- What material? Clear acrylic, etc.?
- Should the divider have a cutout to allow for voice transfer?






















































RED-THREAD.COM




















# clarus











### coalesse®





























#### ENWORK






























## Hightower<sup>™</sup>










## LOFTWALL

Steelcase marketplace
































### NATIONAL.









## nienkämper






















































## SNOWSOUND® Acoustic Technology & Design





















## Steelcase

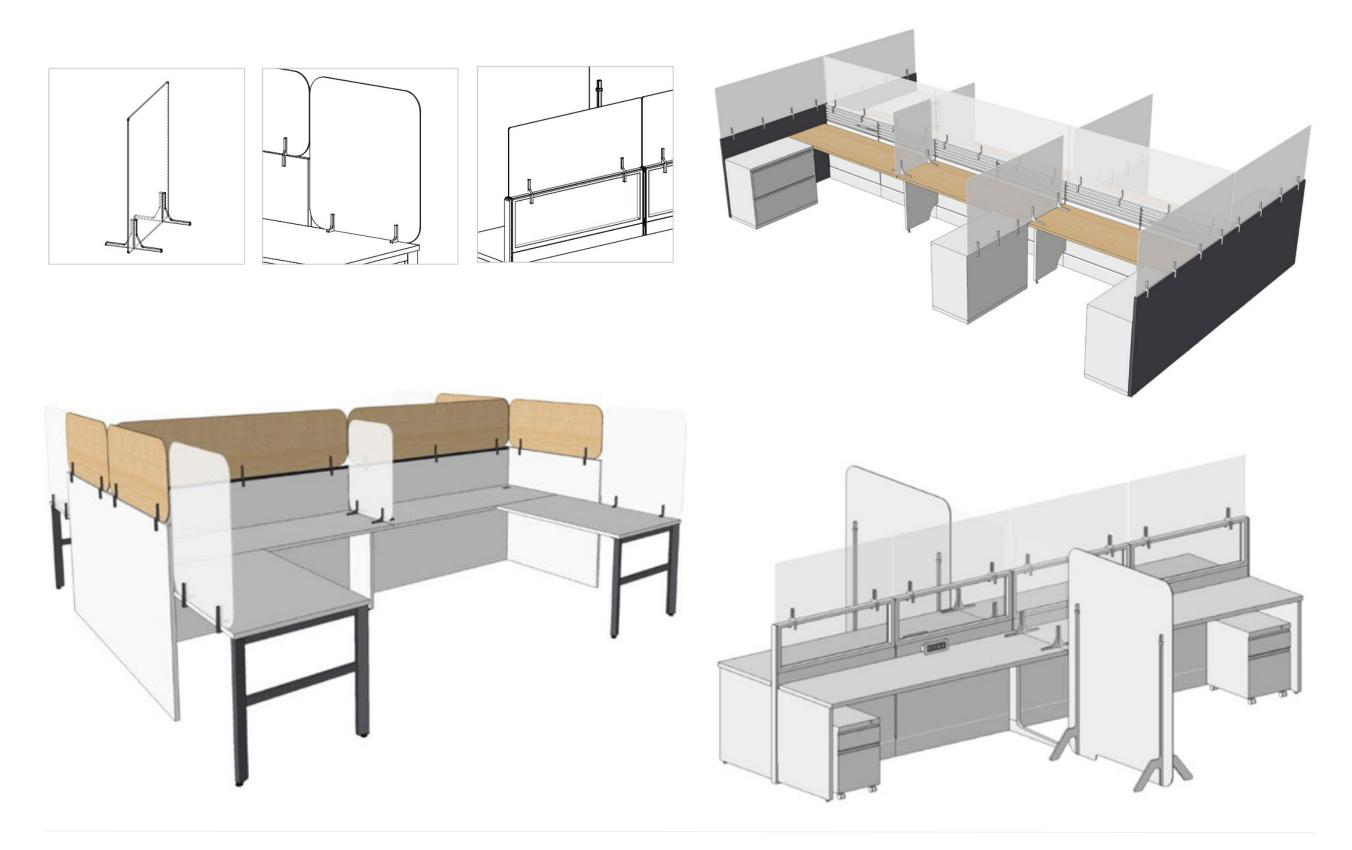





### studio b Steelcase



### studio other



# takeform











# Trendway









## turnstone











 $\Box$   $\Box$   $\Box$   $\Box$   $\Box$ 













## unika vaev







## VERSTEEL



### watson

